Church Lights

Supplemental Lighting

Cole offers numerous other lighting fixtures types to address supplemental lighting and signage requirements within the church environment.

Refer to catalog pages for details.



Anteproscenium spotlights can be hidden behind structural elements to highlight the pulpit, alter, and architectural features.



This classic fixture style blends beautifully with traditional church architecture.



Theatrical style spotlights add dramatic effects for performance areas or general highlighting.



Plugging Boxes are available in many sizes for floor and wall installations.

COLE LIGHTING



Catalog Number Lamp socket*	1 Lamp	2 Lamps	3 Lamps	4 Lamps
CORNER (3000K) LED PAR 38 medium base	APC 38-1	APC 38-2	APC 38-3	APC 38-4
RECESSED (3000K) LED PAR 38 medium base	APR 38-1	APR 38-2	APR 38-3	APR 38-4
SURFACE (3000K) LED PAR 38 medium base	APS 38-1	APS 38-2	APS 38-3	APS 38-4

*Lamps not provided

Options

Alternate Finishes: White, or Custom Color: Add suffix **-WHT**, or **-CC**.

Concentric Ring Louver: Add suffix -L.

Filter: Provides mounting clips and one glass filter per lamp. Specify Color. Add suffix **-F.**

How to Specify

- 1. Select catalog number with desired features.
- 2. Add suffixes for options required to meet job conditions.

Supplemental Church Lighting

Anteproscenium Spotlight

Anteproscenium spotlights can be hidden behind structural elements to highlight the pulpit, choir loft, alter, and architectural features. Gimbal-mounted LED PAR 38 medium based lamps can be individually aimed as needed. Single-lamp modules are factory connected as specified.

Construction

 Fixture is 18 gauge electro galvanized steel
Standard finish is black polyester

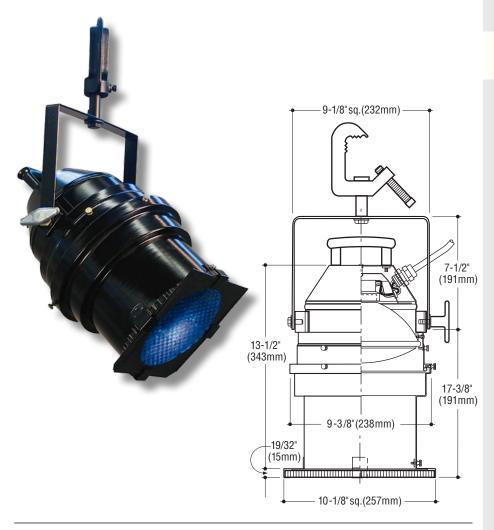
Mounting

 Mounting holes on top and back of housing • 1/2" KO's located at each end of housing for electrical feed and tandem mounting



C. W. Cole & Company, Inc. 2560 Rosemead Boulevard South El Monte, CA 91733-1593

Fax (626) 443-9253 Tel. (626) 443-2473 info@colelighting.com www.colelighting.com



Catalog Number Lamps*

LED PAR 56 mogul end prong lamp holder LED PAR 64 mogul end prong lamp holder TSP-56 TSP-64

*Lamps not provided

Options

Shutter: Barn door. Add suffix -BD.

Filter: Provides 10" x 10" frame for color filter.

Add suffix -CF.

Snoot: Provides 7 1/2" x 3 5/8" dia. extension to shield lamp brightness. Add suffix **-SN**. **Black Painted Steel:** Add suffix **-BLK**.

How to Specify

- 1. Select catalog number with desired features.
- 2. Add suffixes for options required to meet job conditions.

Supplemental Church Lighting

Theatrical Style Spotlight

Theatrical style spotlights add dramatic effects for performance areas or general highlighting. Mounts to pipe with c-clap or canopy mounting.



C. W. Cole & Company, Inc. 2560 Rosemead Boulevard South El Monte, CA 91733-1593

Fax (626) 443-9253 Tel. (626) 443-2473 info@colelighting.com www.colelighting.com

COLE LIGHTING



Supplemental Church Lighting

Traditional Exit

This classic fixture style blends beautifully with traditional church architecture.

For more information, download catalog page: https://www.colelighting.com/traditional-exits

Catalog Numbers	Single Face			Double Face	
Lamps	Back	Ceiling	End	Ceiling	End
LED .4W (Red), .3W (Green)	KWL-612	KCL-612	KBL-612	KCLD-612	KBLD-612
D					

Required suffixes

Letter color	-RED	-GRN	
Voltage	-120	-277	

Options

Directional arrows:

Arrow left, -AL; Arrow right, -AR; Doublehead, -A2;

Right and left (applies to double face only), **-A. Emergency battery operation:** Integral circuitry provides 90 minutes of operation. Add suffix **-EM**.

Special Font: Contact factory for custom preference. Add suffix **-SF**.

Tamperproof Screws: Socket head faceplate screws. Add suffix **-TP**.

Pendant mount: Provides canopy and 18" stem. Use ceiling model number and add suffix -S1. Clear sandblasted glass: Add suffix -GLS. Custom color: Contact factory for custom preference. Add suffix -CC.

How to Specify

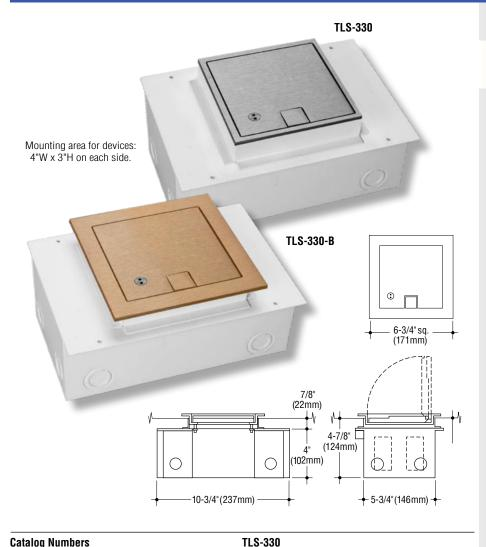
- ${\bf 1.} \ Select \ catalog \ number \ with \ desired \ features.$
- 2. Add suffixes for options required to meet job conditions



C. W. Cole & Company, Inc. 2560 Rosemead Boulevard South El Monte, CA 91733-1593

Fax (626) 443-9253 Tel. (626) 443-2473 info@colelighting.com www.colelighting.com

G G



Plugging Box

The 330 Series Plugging Boxes are recessed floor mounted enclosures designed for the temporary connection of electrical devices in interior concrete pour installations where a minimal size is required.

Supplemental Church Lighting

For more 330 Series Pluggimg Box information, download catalog page: https://www.colelighting.com/tls330

For other Plugging Box models view at: https://www.colelighting.com/plugging-boxes

Catalog Numbers

Options

Bronze: Frame and door are satin finished cast red brass. Add suffix -B.


Flush Frame: Provides flangeless frame for (5-3/4" x 5-3/4") non-carpeted floors.

Add suffix -FF.

Customer specifics: Specify required electrical devices or desired provision for factory installation. Add suffix -9/(device or provision).

How to Specify

- 1. Select catalog number with option suffix(es).
- 2. Specify electrical devices if factory installation is desired.
- 3. Indicate special conduit feed locations if required.



C. W. Cole & Company, Inc. 2560 Rosemead Boulevard South El Monte, CA 91733-1593

(626) 443-9253 Fax (626) 443-2473 Tel. info@colelighting.com www.colelighting.com

